

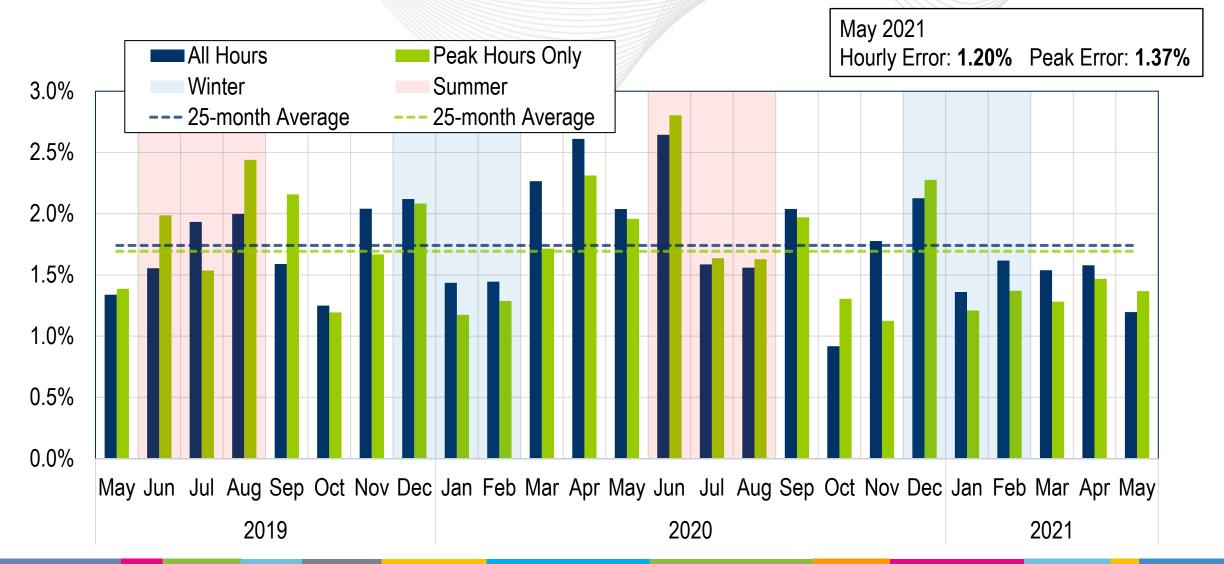
System Operations Report

Stephanie Monzon
Manager, Markets Coordination
Operating Committee
June 10, 2021

www.pjm.com | Public PJM©2021

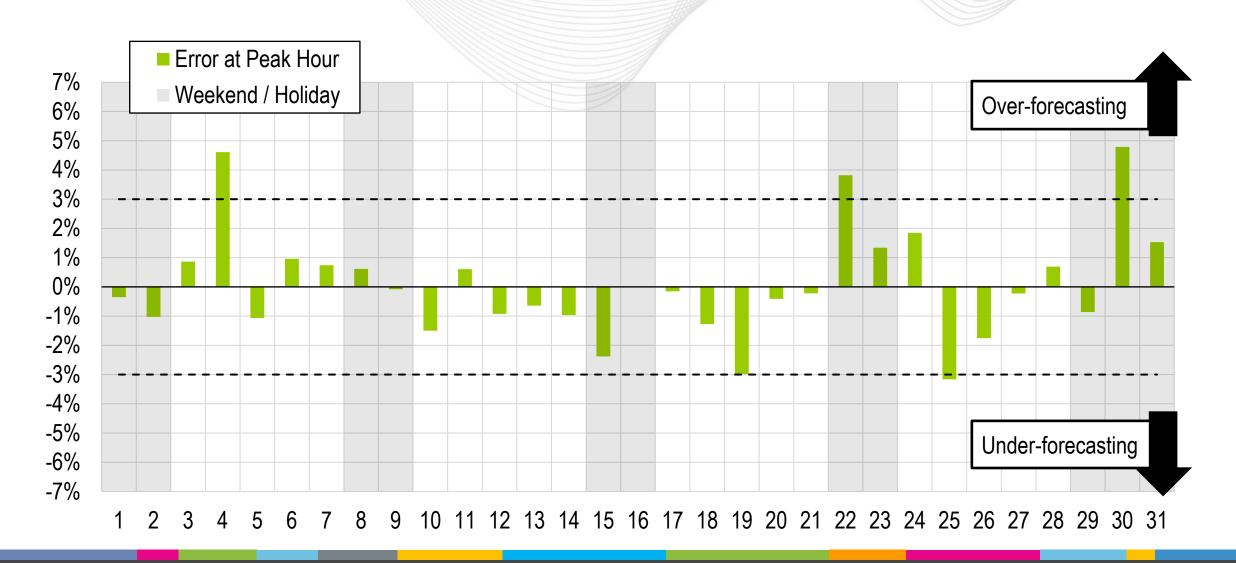


Average Load Forecast Error



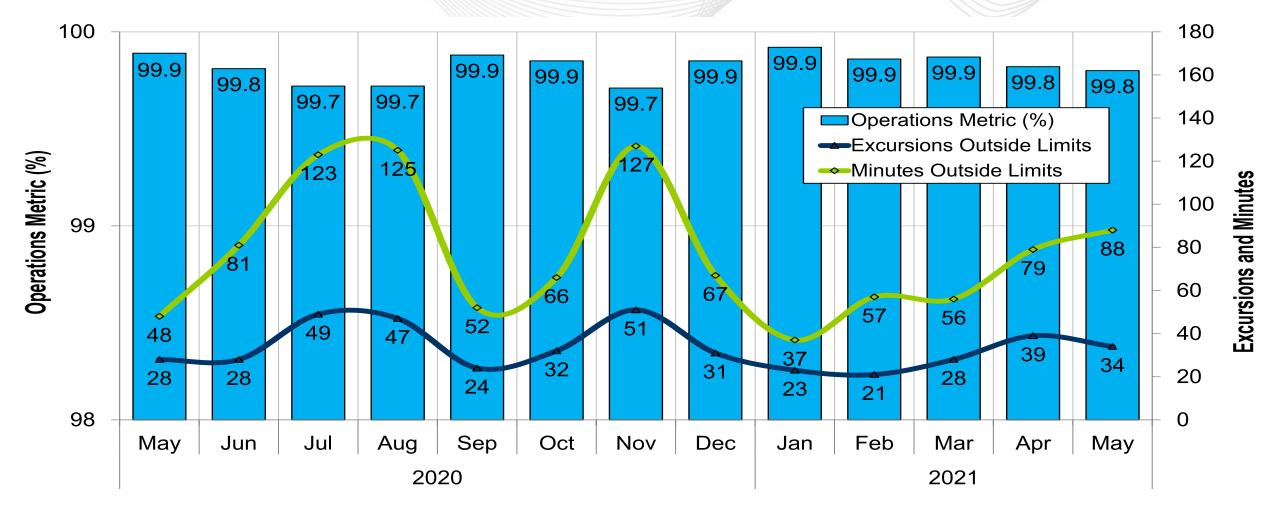


Daily Peak Forecast Error (May)





Monthly BAAL Performance Score



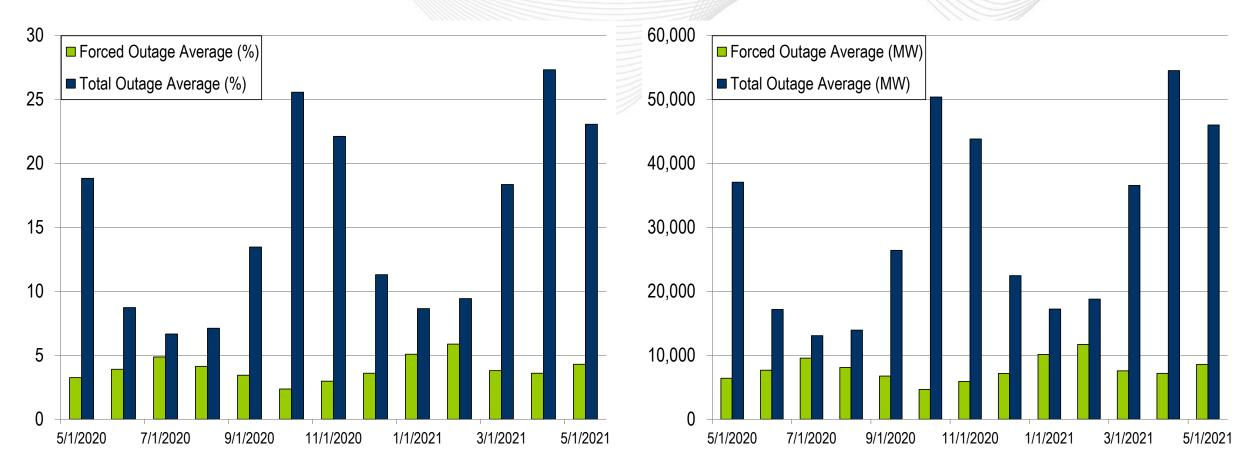
PJM's BAAL performance has exceeded the goal of 99% for each month in 2021.



- One spinning event in the month of May
- Four reserve sharing events with the Northeast Power Coordinating Council (NPCC)
- The following Emergency Procedures occurred in May:
 - 14 Post-Contingency Local Load Relief Warnings (PCLLRW)
 - 1 Hot Weather Alert
 - 1 Geomagnetic Disturbance Warning
 - 6 High System Voltages
 - 4 Shortage Cases Approved



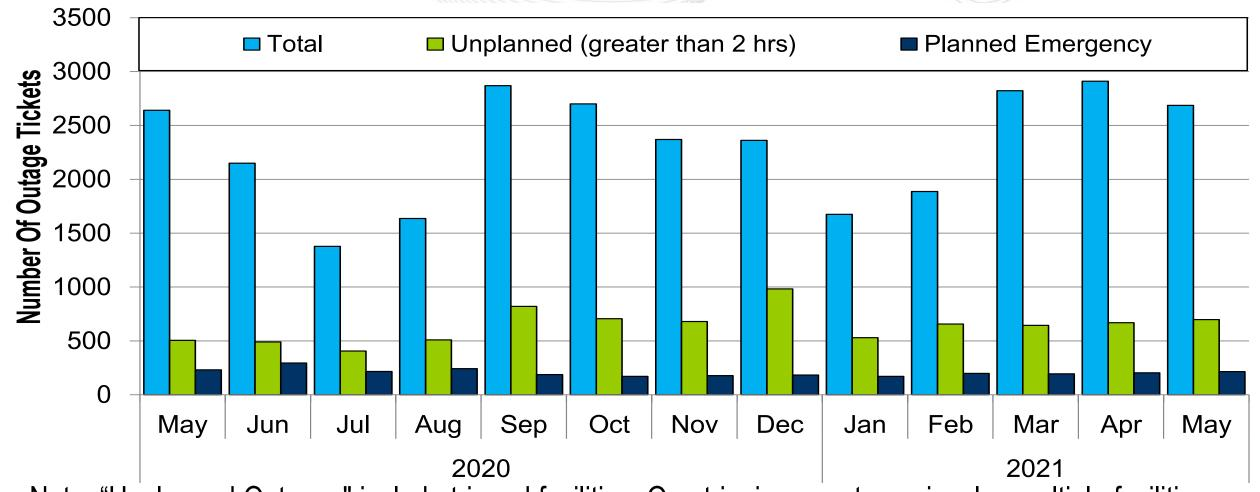
RTO Generation Outage Rate - Monthly



The 13-month average forced outage rate is 3.93% or 7,785 MW. The 13-month average total outage rate is 15.46% or 30,620 MW.



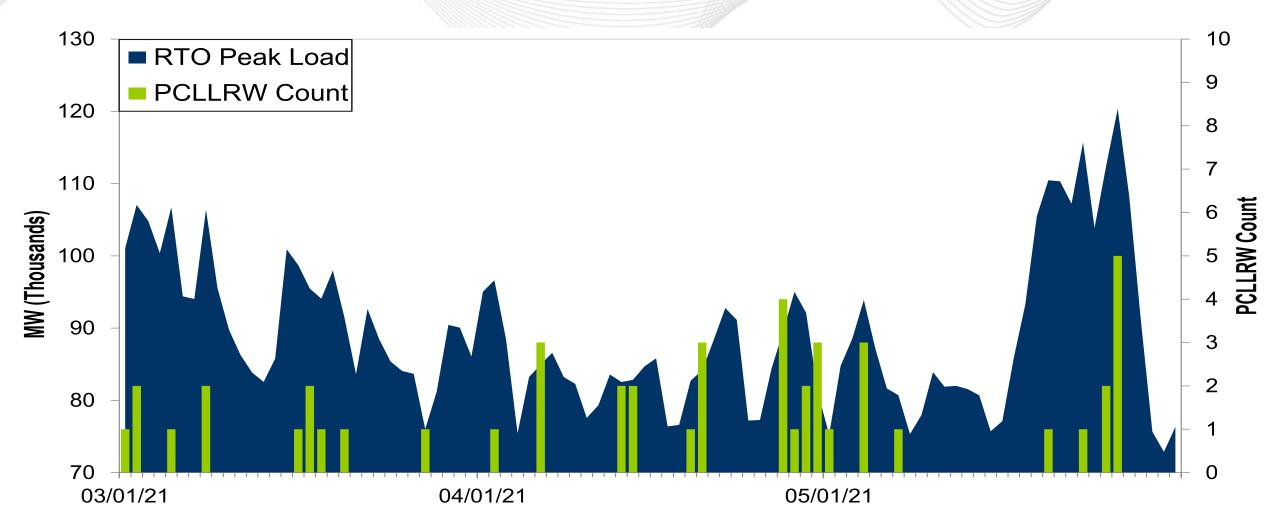
2020-2021 Planned Emergency, Unplanned, and Total Outages by Ticket



Note: "Unplanned Outages" include tripped facilities. One tripping event may involve multiple facilities.



PCLLRW Count Vs. Peak Load - Daily Values For 3 Months





Event	Date	Start Time	End Time	Duration	Region	Tier 1 Estimate (MW)	Tier 1 Response (MW)
1	05/26/21	10:17:34	10:27:35	00:10:01	RTO	1138.4	811.0

Eve	ent	Date	Start Time	End Time	Duration	Region	Tier 2 Assigned (MW)	Tier 2 Response (MW)	Tier 2 Penalty (MW)
1		05/26/21	10:17:34	10:27:35	00:10:01	RTO	685.2	600.2	85.0

*Tier 2 Response is equal to Tier 2 Assigned for events with duration less than ten minutes



Appendix



Balancing Authority ACE Limit - Performance Measure

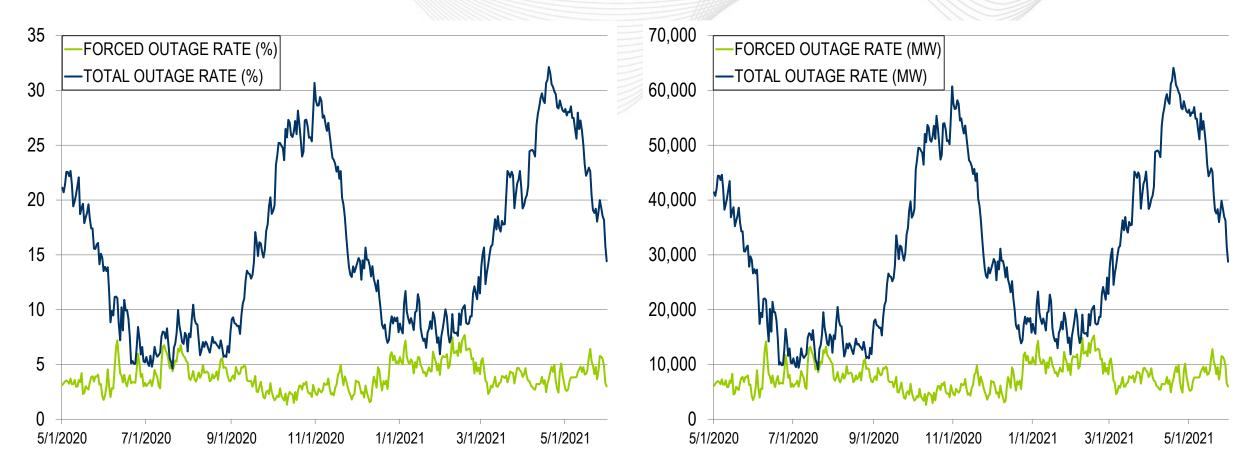
Goal Measurement: Balancing Authority ACE Limit (BAAL)

- The purpose of the new BAAL standard is to maintain interconnection frequency within a predefined frequency profile under all conditions (normal and abnormal), to prevent frequency-related instability, unplanned tripping of load or generation, or uncontrolled separation or cascading outages that adversely impact the reliability of the interconnection. NERC requires each balancing authority demonstrate real-time monitoring of ACE and interconnection frequency against associated limits and shall balance its resources and demands in real time so that its Reporting ACE does not exceed the BAAL (BAAL_{LOW} or BAAL_{HIGH}) for a continuous time period greater than 30 minutes for each event.
- PJM directly measures the total number of BAAL excursions in minutes compared to the
 total number of minutes within a month. PJM has set a target value for this performance goal
 at 99% on a daily and monthly basis. In addition, current NERC rules limit the recovery
 period to no more than 30 minutes for a single event.

www.pjm.com | Public PJM©2021



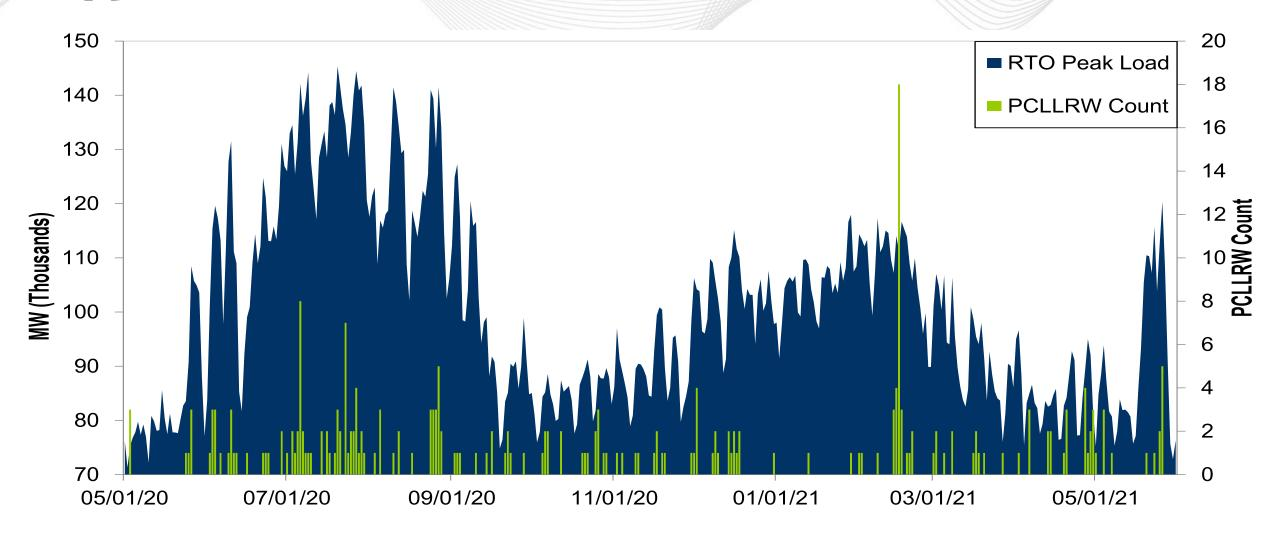
RTO Generation Outage Rate - Daily



The 13-month average forced outage rate is 3.93% or 7,785 MW. The 13-month average total outage rate is 15.46% or 30,620 MW.



PCLLRW Count Vs. Peak Load - Daily Values For 13 Months



www.pjm.com | Public PJM©2021



Presenter:

Stephanie Monzon, Stephanie.Monzon@pjm.com

SME:

David Kimmel, David.Kimmel@pjm.com

System Operations Report



Member Hotline

(610) 666 - 8980

(866) 400 - 8980

custsvc@pjm.com